

A Reliable Research Partner in Life Science and Medicine

# **IL18 Polyclonal Antibody**

Catalog No. E-AB-14154

*Note:* Centrifuge before opening to ensure complete recovery of vial contents.

## **Description**

**Reactivity** Human

**Immunogen** Recombinant protein of human IL18

Host Rabbit Isotype IgG

**Purification** Affinity purification


**Conjugation** Unconjugated

**Buffer** PBS with 0.05% sodium azide and 50% glycerol, PH7.4

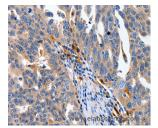
## **Applications** Recommended Dilution

WB 1:1000-1:2000 IHC 1:100-1:200

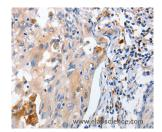
## Data



Western Blot analysis of Hela cells using IL18 Polyclonal Antibody at dilution of 1:1350 Calculated Mw:22kDa



Immunohistochemistry of paraffin-embedded Human ovarian cancer using IL18 Polyclonal Antibody at dilution of 1:100



Immunohistochemistry of paraffin-embedded Human cervical cancer using IL18 Polyclonal Antibody at dilution of 1:100

# **Preparation & Storage**

Storage Store at -20°C. Avoid freeze / thaw cycles.

### **Background**

### For Research Use Only

Toll-free: 1-888-852-8623 Tel: 1-832-243-6086 Fax: 1-832-243-6017

Web: <u>www.elabscience.com</u> Email: <u>techsupport@elabscience.com</u>

### **Elabscience Bionovation Inc.**



A Reliable Research Partner in Life Science and Medicine

The protein encoded by this gene is a proinflammatory cytokine that augments natural killer cell activity in spleen cells, and stimulates interferon gamma production in T-helper type I cells. Alternatively spliced transcript variants encoding different isoforms have been found for this gene

For Research Use Only

Toll-free: 1-888-852-8623 Tel: 1-832-243-6086 Fax: 1-832-243-6017 Email: techsupport@elabscience.com

Web: www.elabscience.com