# **Recombinant Human ACE2 Protein (His Tag)**

Catalog Number: PKSR030508 1 Publications



Note: Centrifuge before opening to ensure complete recovery of vial contents.

### **Description**

**Synonyms** Angiotensin-Converting Enzyme 2; ACE-Related Carboxypeptidase; Angiotensin-

Converting Enzyme Homolog; ACEH; Metalloprotease MPROT15; ACE2

**Species** Human

HEK293 Cells **Expression Host Sequence** Met1-Ser740 NP\_068576.1 Accession Calculated Molecular Weight 85.1 kDa C-His Tag

**Bioactivity** Immobilized Recombinant 2019-nCoV Spike Protein (RBD, mFc Tag)(Cat:

PKSR030500) at 2µg/mL (100µL/well) can bind human ACE2 protein (His tag), the

EC50 of ACE2 is 20-90ng/Ml

### **Properties**

**Purity** > 95 % as determined by reducing SDS-PAGE.

**Endotoxin** < 1.0 EU per µg of the protein as determined by the LAL method.

Generally, lyophilized proteins are stable for up to 12 months when stored at -20 to **Storage** 

-80°C. Reconstituted protein solution can be stored at 4-8°C for 2-7 days. Aliquots

of reconstituted samples are stable at < -20°C for 3 months.

Shipping This product is provided as lyophilized powder which is shipped with ice packs.

Formulation LyopHilized from sterile PBS, pH 7.4.

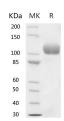
Normally 5 % - 8 % trehalose, mannitol and 0.01% Tween80 are added as

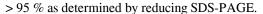
protectants before lyophilization.


Please refer to the specific buffer information in the printed manual.

Reconstitution Please refer to the printed manual for detailed information.

#### Data







Immobilized Recombinant 2019-nCoV Spike Protein (RBD, mFc Tag)(Cat: PKSR030500) at 2µg/mL (100µL/well) can bind human ACE2 protein (His tag), the EC50 of ACE2 is 20-90ng/Ml

#### **Background**

Angiotensin-converting enzyme 2 (ACE2), a first homolog of ACE, regulates the renin angiotensin system (RAS) by counterbalancing ACE activity. Accumulating evidence in recent years has demonstrated a physiological and pathological

## For Research Use Only

A Reliable Research Partner in Life Science and Medicine

Toll-free: 1-888-852-8623 Tel: 1-832-243-6086 Fax: 1-832-243-6017

Web: www.elabscience.com Email: techsupport@elabscience.com

# **Recombinant Human ACE2 Protein (His Tag)**

Catalog Number: PKSR030508 1 Publications



role of ACE2 in the cardiovascular, renal and respiratory systems. ACE2 also has an important role in blood pressure control. This enzyme, an homolog of ACE, hydrolyzes angiotensin (Ang) I to produce Ang-(1-9), which is subsequently converted into Ang-(1-7) by a neutral endopeptidase and ACE. ACE2 releases Ang-(1-7) more efficiently than its catalysis of Ang-(1-9) by cleavage of Pro(7)-Phe(8) bound in Ang II. Thus, the major biologically active product of ACE2 is Ang-(1-7), which is considered to be a beneficial peptide of the RAS cascade in the cardiovascular system. A physiological role for ACE2 has been implicated in hypertension, cardiac function, heart function and diabetes, and as a receptor of the severe acute respiratory syndrome coronavirus. In the acute respiratory distress syndrome (ARDS), ACE, AngII, and AT1R promote the disease pathogenesis, whereas ACE2 and the AT2R protect from ARDS. Importantly, ACE2 has been identified as a key SARS-coronavirus receptor and plays a protective role in severe acute respiratory syndrome (SARS) pathogenesis. Furthermore, the recent explosion of research into the ACE2 homolog, collectrin, has revealed a new physiological function of ACE2 as an amino acid transporter, which explains the pathogenic role of gene mutations in Hartnup disorder.

#### For Research Use Only

A Reliable Research Partner in Life Science and Medicine

Toll-free: 1-888-852-8623 Tel: 1-832-243-6086 Fax: 1-832-243-6017

Web: www.elabscience.com Email: techsupport@elabscience.com