Recombinant SARS-CoV-2 S1 Protein, Biotinylated (His

Tag)

Catalog Number: PKSR030515



Note: Centrifuge before opening to ensure complete recovery of vial contents.

•	
LOCOPT	ntion
Descri	

Synonyms coronavirus spike;cov spike;ncov RBD;ncov s1;ncov s2;ncov spike;NCP- CoV

RBD;NCP-CoV s1;NCP-CoV s2;NCP-CoV Spike;novel coronavirus RBD;novel coronavirus s1;novel coronavirus s2;novel coronavirus spike;RBD;S1;S2;Spike RBD

Species SARS-CoV-2
Expression Host HEK293 Cells
Sequence Val16-Arg685

Accession YP_009724390.1

Calculated Molecular Weight 76.5 kDa **Tag** C-His

Bioactivity Immobilized Recombinant Human ACE2 Protein (mFc Tag) (PKSR030509) at 2

 μ g/mL (100 μ L/well) can bind Recombinant 2019-nCoV S1 Protein, Biotinylated (His Tag) (Cat: PKSR030515), the EC50 of Recombinant 2019-nCoV S1 Protein,

Biotinylated (His Tag) (Cat: PKSR030515) is 200-600 ng/mL.

Properties

Purity > 90 % as determined by reducing SDS-PAGE.

Endotoxin < 1.0 EU per µg of the protein as determined by the LAL method.

Storage Generally, lyophilized proteins are stable for up to 12 months when stored at -20 to

-80°C. Reconstituted protein solution can be stored at 4-8°C for 2-7 days. Aliquots

of reconstituted samples are stable at < -20°C for 3 months.

Shipping This product is provided as lyophilized powder which is shipped with ice packs.

Formulation Lyophilized from sterile PBS, pH 7.4.

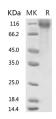
Normally 5 % - 8 % trehalose, mannitol and 0.01% Tween80 are added as

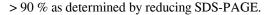
protectants before lyophilization.


Please refer to the specific buffer information in the printed manual.

Reconstitution Please refer to the printed manual for detailed information.

Data







Immobilized Recombinant Human ACE2 Protein (mFc Tag) (PKSR030509) at 2 μg/mL (100 μL/well) can bind Recombinant 2019-nCoV S1 Protein, Biotinylated (His Tag) (Cat: PKSR030515), the EC50 of Recombinant 2019-nCoV S1 Protein, Biotinylated (His Tag) (Cat: PKSR030515) is 200-600 ng/mL.

For Research Use Only

Toll-free: 1-888-852-8623 Tel: 1-832-243-6086 Fax: 1-832-243-6017

Web: www.elabscience.com Email: techsupport@elabscience.com

Recombinant SARS-CoV-2 S1 Protein, Biotinylated (His Tag)

by Elabscience

Catalog Number: PKSR030515

Background

The spike (S) glycoprotein of coronaviruses contains protrusions that will only bind to certain receptors on the host cell. Known receptors bind S1 are ACE2, angiotensin-converting enzyme 2; DPP4, dipeptidyl peptidase-4; APN, aminopeptidase N; CEACAM, carcinoembryonic antigen-related cell adhesion molecule 1; Sia, sialic acid; O-ac Sia, O-acetylated sialic acid. The spike is essential for both host specificity and viral infectivity. The spike (S) glycoprotein of coronaviruses is known to be essential in the binding of the virus to the host cell at the advent of the infection process. It's been reported that SARS-CoV-2 (COVID-19 coronavirus, 2019-nCoV) can infect the human respiratory epithelial cells through interaction with the human ACE2 receptor. The spike protein is a large type I transmembrane protein containing two subunits, S1 and S2. S1 mainly contains a receptor binding domain (RBD), which is responsible for recognizing the cell surface receptor. S2 contains basic elements needed for the membrane fusion. The S protein plays key parts in the induction of neutralizing-antibody and T-cell responses, as well as protective immunity. The main functions for the Spike protein are summarized as: Mediate receptor binding and membrane fusion; Defines the range of the hosts and specificity of the virus; Main component to bind with the neutralizing antibody; Key target for vaccine design; Can be transmitted between different hosts through gene recombination or mutation of the receptor binding domain (RBD), leading to a higher mortality rate.

Toll-free: 1-888-852-8623 Tel: 1-832-243-6086 Fax: 1-832-243-6017

Web: www.elabscience.com Email: techsupport@elabscience.com